MPT ROOF 10X8M

PRODUCT DATA SHEET

Roof structure

Max. wind speed

The MPT Roof is a tower-based structure with a pitched roof, a design which guarantees optimum strength. Primarily configured from standard trusses, the MPT Roof is available in four different sizes. However, the unrivalled flexibility of the system affords nearly 40 calculated building varieties or setup possibilities for your MPT Roof.

At ProlyteSystems, we are aware that every season and every event brings different demands, and accordingly we have designed the MPT Roof to accommodate an extraordinary range of applications

	Basic trussing					
	Tower	MPT masts system H30V truss				
	Grid	H30D truss H40V truss				

INCLUDING

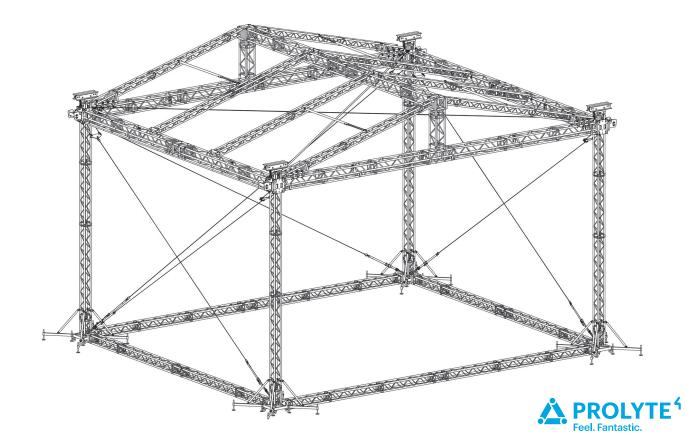
• Tension gear and steel wires

Structural report

Main grid	H30D and H40V truss				
Towers	4 x MPT-tower, mast sections of H30V truss				
Technical specifica	Technical specifications				
Dimensions	10x8m (39'4" x 32'9"), (32'9" x 26'3")				
Loading capacity (UDL)	12 x 10 m approx. 3950kg 10 x 8 m approx. 4500kg				
Total weight	12 x 10 m approx. 2400kg 10 x 8 m approx. 2100kg				
Transportation volume	12 x 10 m approx. 40m3 10 x 8 m approx. 32m3				

28,4 m/s, 63,3 mph

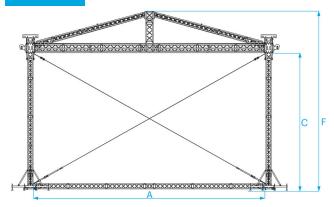
Options						
Canopy	Side, back and top					
Canopy colour	Standard: outside grey, inside black (other colours possible)					
Soundwings	Optional (yes, 1000kg)					
Ballast	Several possibilities on request depending on construction					
Staging	Prolyte stage elements, EasyFrame B or Pro- beam combined with a scaffolding stage					
Cantilever	yes					
ProLyft hoist (12x10 MPT roof without sound- wings) and accessories	4x PAE-1000DC-0020 4x PAE-A-FC1000 1x PLA-33-20 2x PLA-30-10 1x PAE-C4DC-10	1x PLA-41-001 4x PAE-A-50-010 2x PLA-30-20 1x PLA-34-02				
Prolyft hoist (12x10 MPT roof with sound-wings) and accessories	6x PAE-1000DC-0020 6x PAE-A-FC1000 2x PLA-33-20 2x PLA-30-10 1x PAE-C8DC-10	1x PLA-41-001 4x PAE-A-50-010 2x PLA-30-20 2x PLA-34-02				



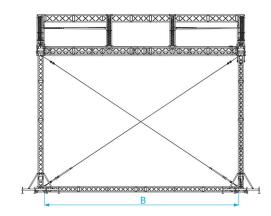
MPT ROOF 10X8M



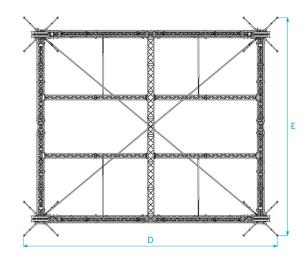
Front view



Side view



Top view

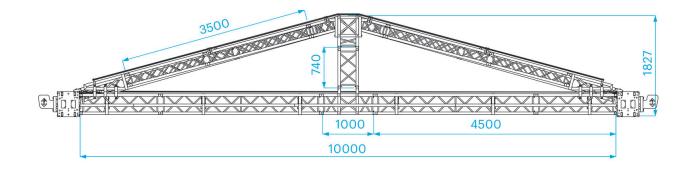


MPT ROOF	MPT ROOF SYSTEM Inside						Overall						
Stage measurements		A	A B		C D		C	E		F			
10 x 8 m	32'9" x 26'3"	10,15 m	33′30″	8,15 m	26′73″	7,21 m	23′65″	10,72 m	35′17″	8,72 m	28′60″	9,10 m	29′85″



MPT ROOF 10X8M

Top view



all measurements in mm

