## LF5H

#### 4-way H joint for LITEFRAME series

- Extruded tubes: Ø 48.3 mm
- Plate: conical quick-lock connectors
- 4 pin with self-locking nuts included
- Material: aluminium 6082-T6
- Available finish: aluminium, black
- FCPLN safety pins included (x4)

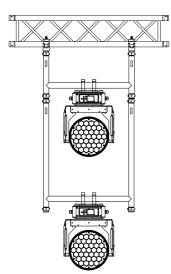


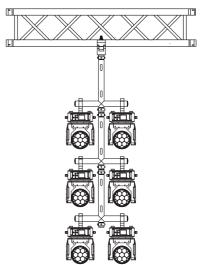
## LF5X

#### 2-way T joint for LITEFRAME series

- Extruded tubes: Ø 48.3 mm
- Plate: conical quick-lock connectors
- 2 pin with self-locking nuts included
- Material: aluminium 6082-T6
- SWL (Safe working load): 100 kg Available finish: aluminium, black
- FCPLN safety pins included (x2)







Variants				
Code	Dimensions (mm)	Finish	Weight (kg)	
LF5H1075AL	1000X750	Aluminium	2.22	
LF5H1075BK	1000X750	Black	2.22	
LF5H4175AL	415x750	Aluminium	3.45	
LF5H4175BK	415x750	Black	3.45	

Variants			
Code	Dimensions (mm)	Finish	Weight (kg)
LF5X5046AL	500x460	Aluminium	1.28
LF5X5046BK	500x460	Black	128

### LF5P

# 2-way aluminium extruded tube for LITEFRAME series

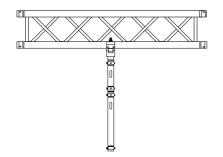
- Extruded tubes: Ø 48.3 mm
- Plate: conical quick-lock connectors
- 2 pin with self-locking nuts included
- Material: aluminium 6082-T6
- SWL (Safe working load): 100 kg
- Available finish: aluminium, black
- FCPLN safety pins included (x2)

## LF5T

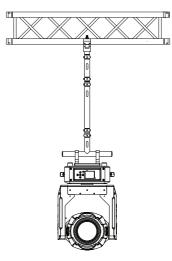
#### 1-way T joint for LITEFRAME series

- Extruded tubes: Ø 48.3 mm
- Plate: conical quick-lock connectors
- 2 pin with self-locking nuts included
- Material: aluminium 6082-T6
- SWL (Safe working load): 100 kg
- Available finish: aluminium, black
- FCPLN safety pin included





Variants				
Code	Dimensions (mm)	Finish	Weight (kg)	
LF5P025AL	250	Aluminium	0.46	
LF5P025BK	250	Black	0.46	
LF5P050AL	500	Aluminium	0.75	
LF5P050BK	500	Black	0.75	
LF5P100AL	1000	Aluminium	1.33	
LF5P100BK	1000	Black	1.33	
LF5P200AL	2000	Aluminium	2.48	
LF5P200BK	2000	Black	2.48	



Variants	
----------	--

Variances			
Code	Dimensions (mm)	Finish	Weight (kg)
LF5T2145AL	219x450	Aluminium	0.88
LF5T2145BK	219x450	Black	0.88
LF5T4645AL	469x450	Aluminium	1.17
LF5T4645BK	469x450	Black	1.17

## LF5B

#### Aluminium handle for mounting a single fixture for LITEFRAME series

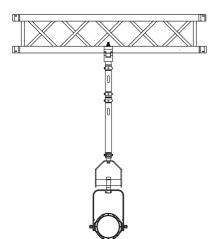
- Material: aluminium 6082-T6
- 1 pin with self-locking nut includedAvailable finish: aluminium, black
- FCPLN safety pin included



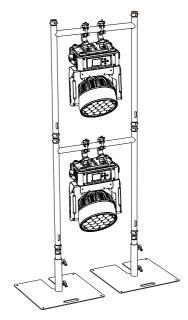
#### LF5BF

- **Baseplate for LITEFRAME series**  Compatible with extruded tubes Ø 48.3 mm
- Material: aluminium 6082-T6
- Available finish: aluminum, black





Variants				
Code	Dimensions (mm)	Finish	Weight (kg)	
LF5B2519AL	188x260	Aluminium	2.39	
LF5B2519BK	188x260	Black	2.39	



Variants			
Code	Dimensions (mm)	Finish	Weight (kg)
LF5BF58AL	600x600	Aluminium	22.1
LF5BF58BK	600x600	Black	22.1